
# GEFRAN

## **MELT PRESSURE TRANSMITTERS**

### **IE SERIES**

Output 4...20mA



"IMPACT" is Gefran's exclusive series of high-temperature pressure sensors that use the piezoresistive principle. The main characteristic of "IMPACT" sensors is that they do not contain any transmission fluid.

The sensitive element, directly positioned behind the contact membrane, is realised in silicon through microprocessing techniques.

The micro structure includes the measurement membrane and piezoresistors.

The minimum deflection required by the sensitive element makes it possible to use very robust mechanics.

The process contact membrane can be up to 15 times thicker than the membrane used in traditional Melt sensors.

#### **ADVANTAGES**

- Total compatibility with the European RoHS Directive
- High strength
- Long life
- Working temperature: up to 350°C
- Excellent read stability over time
- Fast response time < 1ms

#### **MAIN FEATURES**

- · Pressure ranges:
  - 0-100 to 0-1000 bar / 0-1500 to 0-15000 psi
- Accuracy: < ±0.25% FSO (H); < ±0.5% FSO (M)</li>
- Standard threading 1/2-20UNF, M18x1.5; other versions on request
- · Other types of diaphragms are available on request
- Autozero function on board / external option
- 15-5 PH stainless steel diaphragm GTP coated

#### **AUTOZERO FUNCTION**

All signal variations in the absence of pressure can be eliminated by using the Autozero function.

This function is activated by closing a magnetic contact located on the transmitter housing or by means of external autozero.

The procedure is permitted only with pressure at zero". The Autozero function should be activated ONLY when the sensor is completely installed on the system.

The "IMPACT" series of Gefran, are pressure transmitters, without transmission fluid, for using in High temperature environment (350°C).

Medium pressure is transferred directly to the sensitive silicon element via a thick diaphragm.

Strain is transduced by a micro-worked silicon structure (MEMS)

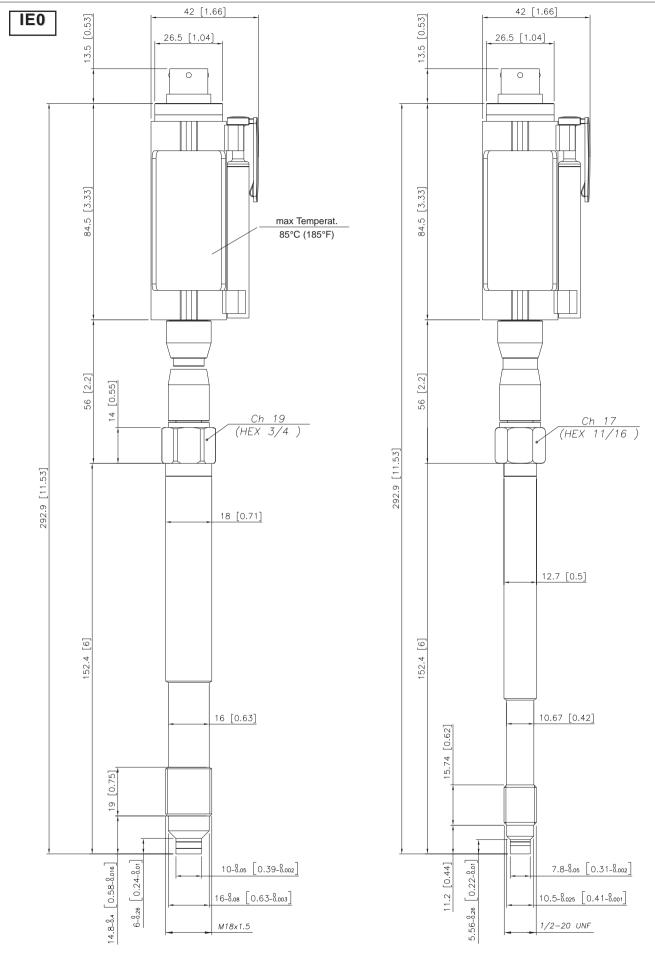
The operating principle is piezoresistive.

#### **TECHNICAL SPECIFICATIONS**

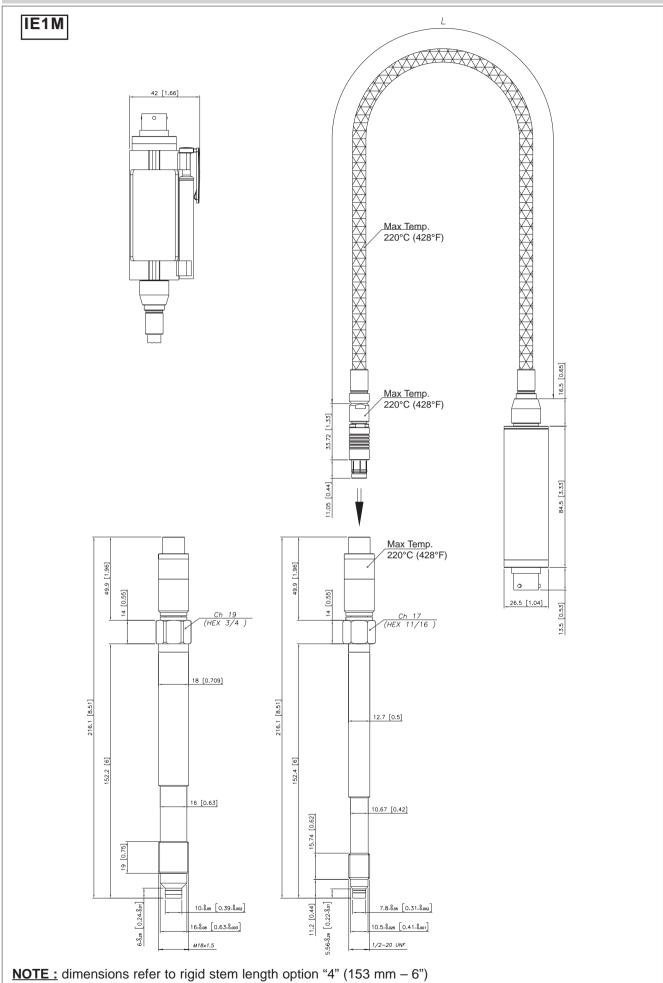
Accuracy (1)	<b>H</b> <±0.25%FSO	
	M <±0.5%FSO	
Resolution	16 Bit	
Measurement range	0100 to 01000bar	
	01500 to 015000psi	
Maximum overpressure	2 x FS	
(without degrading performances)	1.5 x FS above	
	700bar/10000psi	
Measurement principle	Piezoresistive	
Power supply	1030Vdc	
Maximum current absorption	32mA	
Insulation resistance (at 50Vdc)	>1000 MOhm	
Output signal Full Scale FSO	20mA	
Zero balance	4mA	
(tollerance ± 0.25% FSO)		
Zero signals adjustment	"Autozero" function	
(tollerance ± 0.25% FSO)	Adiozero idriction	
Maximum allowed load	See diagram	
	8ms (option 1ms)	
Response time (1090% FSO)	< 0.025% FSO	
Output noise (RMS 10-400Hz)		
Calibration signal	80% FSO	
Output short circuit ingress and	YES	
reverse polarity protection	0.0500	
Compensed temperature range	0+85°C	
housing		
Operating temperature range	-30+105°C	
housing		
Storage temperature range housin	-40+125°C	
Maximum diaphragm temperature	350°C / 660°F	
Zero signal variation due to process		
temperature variation in range	< ± 1,2%FSO	
(20-350°C)		
Full-scale signal variation due to		
process temperature variation in	< ± 1%FSO	
range (20-350°C)		
Std contact diaphragm with process	15-5 PH GTP	
Thermocouple	STD: Type "J" (isolated junction)	
( Model IE2)	Type "K" (on request)	
Protection degree	IP65	
(with 6-pole female connector)	11 00	
(with a pole female conficctor)		
Electrical connection	Conn. 6-pin VPT07RA10-6PT	
Liectrical confiection	(PT02A-10-6P)	
	Conn. 8-pin PC02E-12-8P	
	COIIII. 0-PIII PCUZE-12-8P	

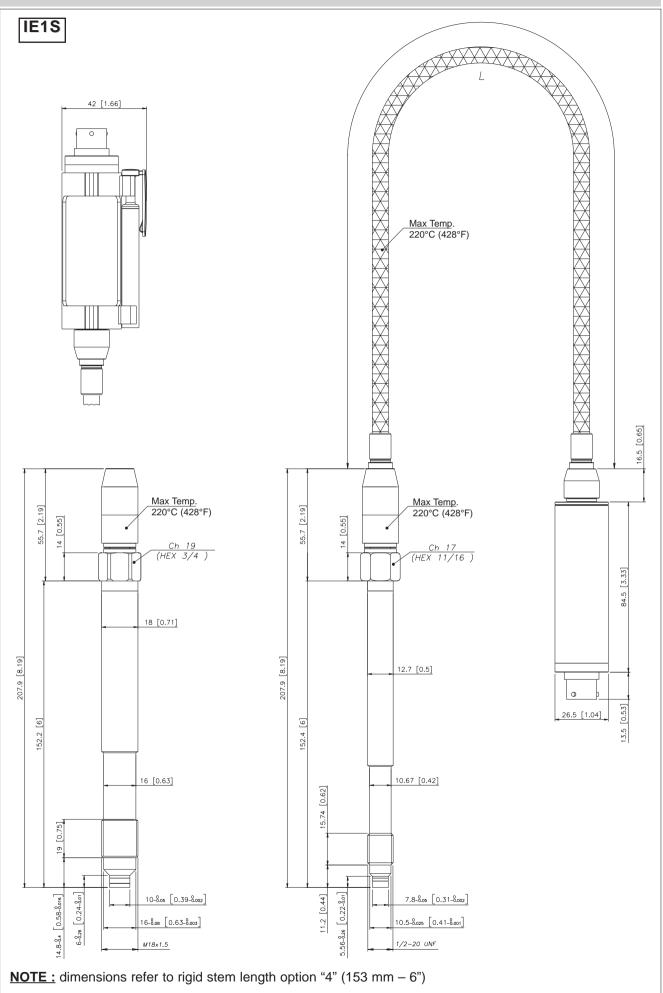
FSO = Full scale output

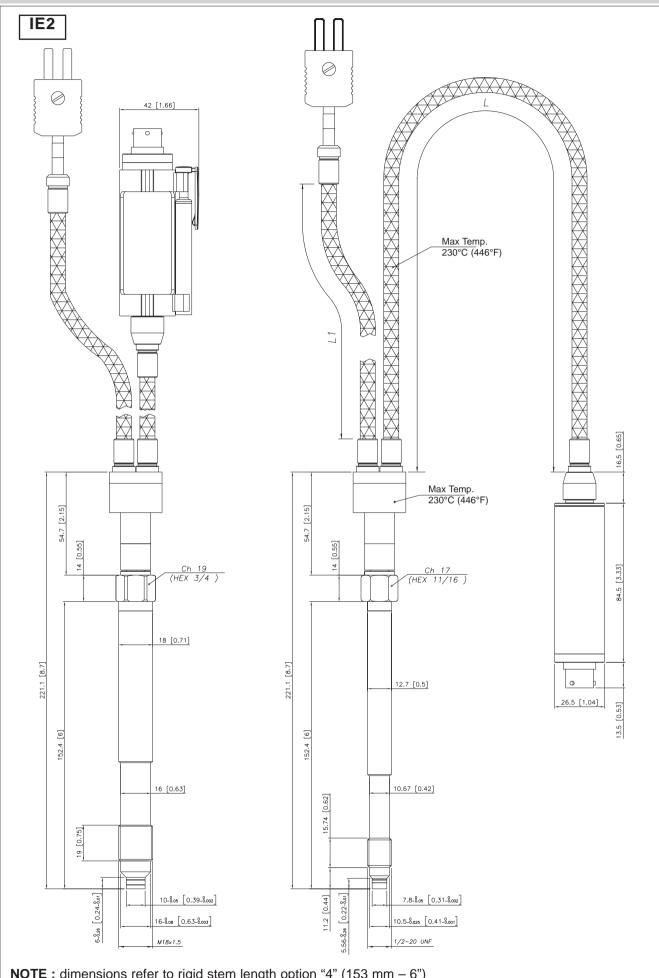
(1) BFSL method (Best Fit Straight Line): includes combined effects of Non-Linearity, Hysteresis and Repeatability.



**NOTE**: dimensions refer to rigid stem length option "4" (153 mm – 6")

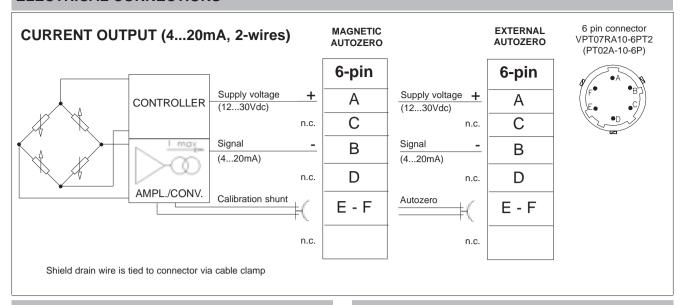




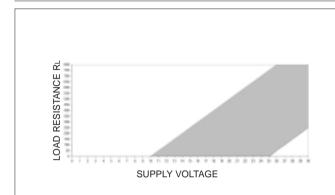


NOTE: dimensions refer to rigid stem length option "4" (153 mm - 6")

#### **ELECTRICAL CONNECTIONS**



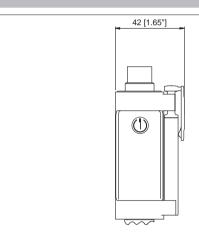
#### **LOAD DIAGRAM**



The diagram shows the optimum ratio between load and power supply for transmitters with 4...20mA output.

For correct function, use a combination of load resistance and voltage that falls within the shaded area.

### **AUTOZERO FUNCTION**

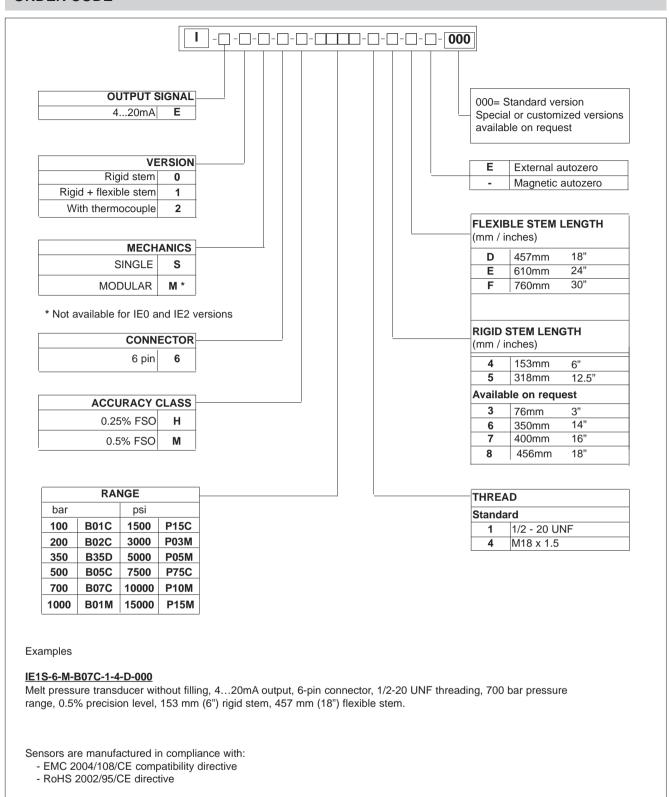


The Autozero function is activated through a magnetic contact (external magnet supplied with the sensor). See the manual for a complete Autozero function explanation.

### **ACCESSORIES**

ectors		Cable color code	
CON300	Conn.	Wire	
CON307	А	Red	
	В	Black	
C08WLS	_	White	
C15WLS		Green	
C25WLS		Blue	
	Г	Orange	
0301123			
on request			
SF18			
SC12			
SC18			
KF12			
KF18			
CT12			
CT18			
PKIT309			
PKIT312			
	CON307  C08WLS C15WLS C25WLS C30WLS on request  SF18 SC12 SC18 KF12 KF18 CT12 CT18 PKIT309	CON307  A B C08WLS C15WLS C25WLS C30WLS  on request  SF18 SC12 SC18 KF12 KF18 CT12 CT18 PKIT309	

#### **ORDER CODE**



Electrical installation requirements and Conformity certificate are available on our web site: www.gefran.com



The Melt pressure transmitter/transducer are available with GOST-R certification. The request of this version must be specified on the order.

GEFRAN reserves the right to make any kind of design or functional modification at any moment without prior notice



GEFRAN spa

via Sebina, 74 25050 PROVAGLIO D'ISEO (BS) - ITALIA tel. 0309888.1 - fax. 0309839063

Internet: http://www.gefran.com